

CLARKE	
ARCHITECTURA	L

THE INFORMATION CONTAINED IN THIS DRAWING IS THE SOLE PROPERTY OF CLARKE PRODUCTS INC. ANY REPRODUCTION IN PART OR AS A WHOLE WITHOUT THE WRITTEN PERMISSION OF CLARKE PRODUCTS INC. IS PROHIBITED.

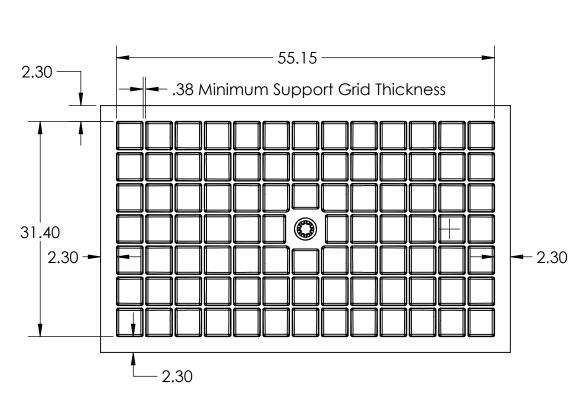
TITLE:	$\sim$	•
	$() \lor \bigcirc$	rview

ILE: CO TRU ALARIE CI.

DRAWN:				
MM				
11/1/2019				

SS TRIMMABLE Shower Pan\_6036 Ctr Drain

Pg 1 of 3





<b>CLARKE</b>
ARCHITECTURAL

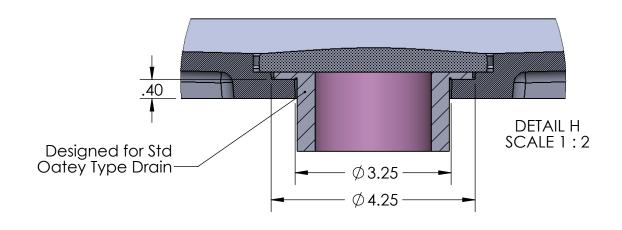
THE INFORMATION CONTAINED IN THIS DRAWING IS THE SOLE PROPERTY OF CLARKE PRODUCTS INC. ANY REPRODUCTION IN PART OR AS A WHOLE WITHOUT THE WRITTEN PERMISSION OF CLARKE PRODUCTS INC. IS PROHIBITED.

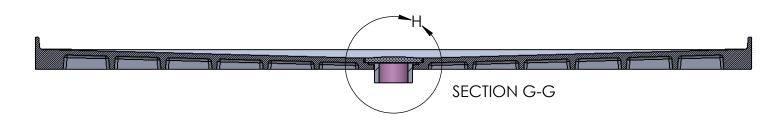
Underside - supports

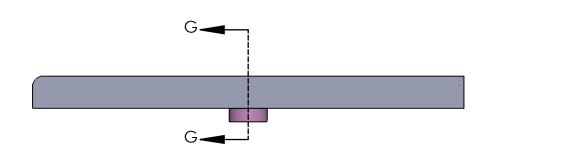
SS TRIMMABLE Shower Pan\_6036 Ctr Drain

DRAWN: MM 11/1/2019

Pg 2 of 3









THE INFORMATION CONTAINED IN THIS DRAWING IS THE SOLE PROPERTY OF CLARKE PRODUCTS INC. ANY REPRODUCTION IN PART OR AS A WHOLE WITHOUT THE WRITTEN PERMISSION OF CLARKE PRODUCTS INC. IS PROHIBITED.

TITLE:	with	Drain	Cap
--------	------	-------	-----

MM 11/1/2019

SS TRIMMABLE Shower Pan\_6036 Ctr Drain

Pg 3 of 3

DRAWN: